

# केन्द्रीय माध्यमिक शिक्षा बोर्ड

शिक्षा मंत्रालय, भारत सरकार के अधीन एक स्वायत्त संगठन

# CENTRAL BOARD OF SECONDARY EDUCATION



(An Autonomous Organisation under the Ministry of Education, Govt. of India)

CBSE/ACAD/JSC/2020 Date: 21.12.2020 Circular No.: Acad-89/2020

All the Heads of Schools affiliated to CBSE

#### **Subject: The CBSE Science Challenge - 2020**

Dear Principal,

Science is inexplicably linked with our lives and helps us to understand the world around us better. Scientific and technological developments contribute to progress and help improve our standards of living. By engaging with this subject, students learn to think, solve problems and make informed decisions. As an initiative to generate curiosity, enquiry and higher order thinking amongst learners, the Board is organizing the **CBSE Science Challenge** for students of classes 8<sup>th</sup> to 10<sup>th</sup>.

This challenge shall be available on DIKSHA platform from 21st December 2020 to 11st January 2021. Students from class 8th to 10th irrespective of the Board are eligible to participate in this challenge. To access the challenge, a student would be required to join the 'CBSE Science Challenge- 2020' course on the DIKSHA platform through the link given below. This course would lead the students to explore some aspects of Science besides attempting the Challenge itself.

### **Steps for students to participate:**

- 1) Students can access the course via DIKSHA portal on computer or via the DIKSHA app on their Android mobile. iPhone users can access the quiz on any mobile browser. They must have the latest version of the DIKSHA App from Playstore to access the quiz. In case they already have the DIKSHA App, it may be ensured that it is updated to the latest version by visiting Playstore.
  - 2) Click the links to access the course in English: <a href="http://bit.ly/SC2020\_E">http://bit.ly/SC2020\_E</a> and in Hindi: <a href="http://bit.ly/SC2020\_H">http://bit.ly/SC2020\_H</a>. This will open the login page.
- 3) Students would be required to enter their registered email address and password to login. If they do not have an account on DIKSHA, then they can register for the same by clicking on the "**Register here**" button on the page. They can also sign in with an existing Google account by clicking on "**Sign in with Google**" button.
- 4) On reaching the "CBSE Science Challenge- 2020" course home page, click on *Join Course* to register.
- 5) Once they have joined the course, they will be able to access different modules of this course. They can either click on *Start Learning* or on any one of the modules to access the content:







# केन्द्रीय माध्यमिक शिक्षा बोर्ड

शिक्षा मंत्रालय, भारत सरकार के अधीन एक स्वायत्त संगठन

# CENTRAL BOARD OF SECONDARY EDUCATION

(An Autonomous Organisation under the Ministry of Education, Govt. of India)

- (i) The first module provides a brief introduction to the CBSE Science Challenge 2020 course.
- (ii) The second module includes a few short videos on scientific issues.
- (iii) The third module has some engaging questions for student to practice.
- (iv) The fourth module has the CBSE Science Challenge- 2020.

Please note that no merit list shall be displayed or separate certificates will be issued to the participants. Participation certificates will be issued online on the DIKSHA platform itself upon completion of the course. Please ensure that students have their correct names in the DIKSHA profile. Students should have the latest version of DIKSHA App, or access to the DIKSHA website to receive certificates.

A sample Whatsapp Message for quick circulation at given in Annexure - 1. Detailed instructions on accessing the course on computer and participating in the challenge is given in Annexure - 2. Detailed instructions on accessing the course on DIKSHA mobile app and participating in the challenge is given in Annexure - 3. Instructions to access participation certificates are given in Annexure-4. Please ensure maximum participation of students in the challenge as per the schedule. For any clarification, please send an email to thecbsesciencechallenge2020@gmail.com.

With Best Wishes,

(Dr. Joseph Emmanuel) Director (Academics)







# केन्द्रीय माध्यमिक शिक्षा बोर्ड

( शिक्षा मंत्रालय, भारत सरकार के अधीन एक स्वायत्त संगठन )

## CENTRAL BOARD OF SECONDARY EDUCATION

(An Autonomous Organisation under the Ministry of Education, Govt. of India)

Copy to the respective Heads of Directorates, Organizations and Institutions as indicated below with a request to disseminate the information to all the schools under their jurisdiction:

- 1. The Commissioner, Kendriya Vidyalaya Sangathan, 18-Institutional Area, Shaheed Jeet Singh Marg, New Delhi-16
- 2. The Commissioner, Navodaya Vidyalaya Samiti, B-15, Sector-62, Institutional Area, Noida201309
- 3. The Director of Education, Directorate of Education, Govt. of NCT of Delhi, Old Secretariat, Delhi-110 054
- 4. The Director of Public Instructions (Schools), Union Territory Secretariat, Sector 9, Chandigarh-160017
- 5. The Director of Education, Govt. of Sikkim, Gangtok, Sikkim –737101
- 6. The Director of School Education, Govt. of Arunachal Pradesh, Itanagar -791 111
- 7. The Director of Education, Govt. of A&N Islands, Port Blair 744101
- 8. The Director of Education, S.I.E., CBSE Cell, VIP Road, Junglee Ghat, P.O. 744103, A&N Island
- 9. The Director, Central Tibetan School Administration, ESSESS Plaza, Community Centre, Sector 3, Rohini
- 10. The Additional Director General of Army Education, A Wing, Sena Bhawan, DHQ, PO, New Delhi-110001
- 11. The Secretary AWES, Integrated Headquarters of MoD (Army), FDRC Building No. 202, Shankar Vihar (Near APS), Delhi Cantt-110010
- 12. The Under Secretary (EE-1), MHRD, Govt. of India, Department of SE&L, Shastri Bhawan, New Delhi-01
- 13. All Regional Directors/Regional Officers of CBSE with the request to send this circular to all the Heads of the affiliated schools of the Board in their respective regions
- 14. All Joint Secretary/ Deputy Secretary/ Assistant Secretary / Analyst, CBSE
- 15. All Head(s)/ In-Charge(s), Centre of Excellence, CBSE
- 16. In charge IT Unit with the request to put this circular on the CBSE Academic website
- 17. In-Charge, Library
- 18. The Senior Public Relations Officer, CBSE
- 19. PPS to Chairperson, CBSE
- 20. SPS to Secretary, CBSE
- 21. SPS to Director (Academics), CBSE
- 22. SPS to Controller of Examinations, CBSE
- 23. SPS to Director (Information Technology), CBSE
- 24. SPS to Director (CTET), CBSE
- 25. SPS to Director (Professional Examinations), CBSE
- 26. SPS to Director (EDUSAT), CBSE
- 27. SPS to Director (Skill Education & Training), CBSE
- 28. Record File

**Director (Academics)** (English)





### Whatsapp Message

Dear Students, Teachers, and Parents,

The CBSE Science Challenge- 2020 presents a unique opportunity to students to apply their Scientific knowledge and learn in the process. CBSE has launched this joyful course and quiz to engage students in the wonderful subject of Science.

To access the course and quiz, you can click here <a href="http://bit.ly/SC2020\_E">http://bit.ly/SC2020\_E</a> (English) or here to access the quiz <a href="http://bit.ly/SC2020\_H">http://bit.ly/SC2020\_H</a> (Hindi). In case you are attempting this on Diksha app (<a href="https://bit.ly/SC2020\_H">Diksha on Playstore</a>), please make sure that it is updated to the latest version.

Please note that this Challenge will remain open from 21st December 2020 to 11th January 2021.

On successful completion of the course and quiz, students will be able to access their digital certificates through the profile page on DIKSHA portal or latest app within 14 days from the date of completion.

Happy learning!

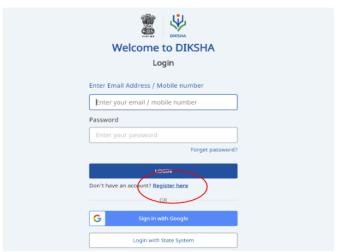
#### Annexure - 2

## Instructions to access the CBSE Science Challenge Course on Computer

1) Click this link to access the course: <u>English Medium</u> and <u>Hindi Medium</u>. This will open the login page.



2) Enter your email address and password to login. If you do not have an account on DIKSHA then you can register by clicking *Register Here*. You can also sign in with an existing Google ID.



Steps 3 - 7 are for first time DIKSHA users or users who have signed in using a new account. Others may refer to step 8 onwards.

3) After clicking on Register Here, register yourself by providing the information asked.

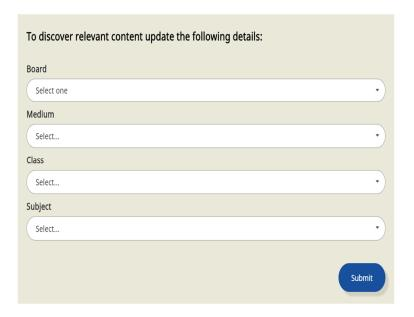




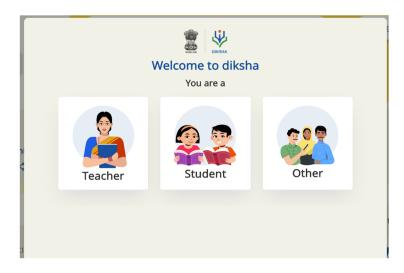
4) An OTP will be sent to your mobile number and email address for verification.



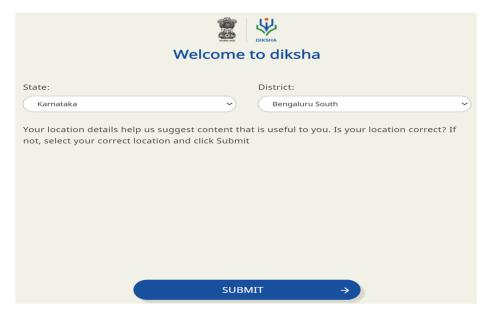
5) Now select your Board, Medium, Class, and Subject and click submit. For example- Board: CBSE, Medium: English, Class: Class 9, Subject: Science



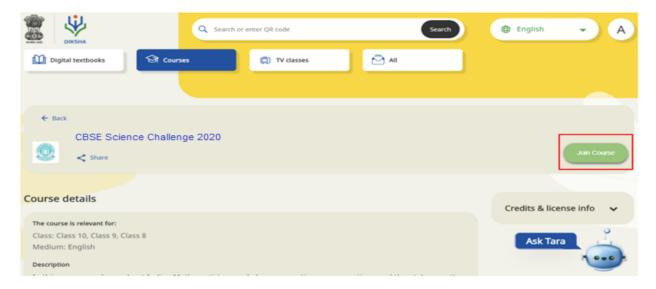
6) Select Teacher, Student or Other - whichever is applicable to you and click Submit.




Provide your location details and click on the submit button.



7) You will now reach the Course home page. Click on Join Course.



8) Once here, you will find the different modules of this course. You can either click on *Start Learning* or on any one of the modules to directly access the content.



#### Annexure - 3

### Instructions to access the CBSE Science Challenge Course on Mobile App DIKSHA

Note: When using an Android Mobile phone, download *DIKSHA* App from Playstore. In case you already have the DIKSHA App then ensure that it is updated to the latest version by visiting Playstore. iPhone users can open the website on their phone or on a computer.

1) Click this link to access the course: <u>English Medium</u> and <u>Hindi Medium</u>. This will open the course. Click on *Join Course*.



2) Clicking on *Join Course* will open the login button in case you are not logged in to the DIKSHA app. Click on the login button.

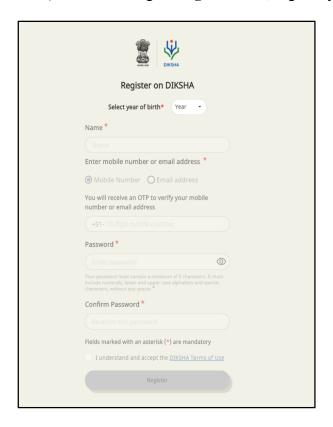


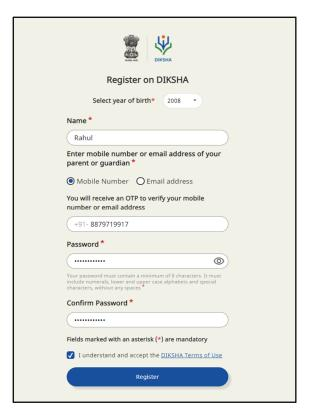
3) Enter your email address and password to login. If you do not have an account on DIKSHA then you can register by clicking *Register Here*. You can also sign in with an existing Google ID.



Steps 4 - 6 are for first time DIKSHA users or users who have signed in using a new account. Others may refer to step 8 onwards.

4) After clicking on Register Here, register yourself by providing the information asked.

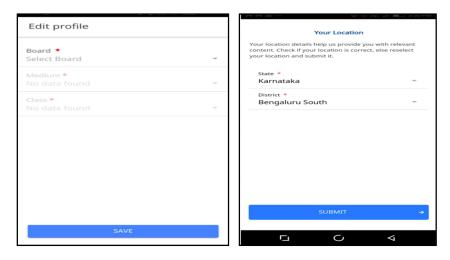




5) An OTP will be sent to your mobile number or email address for verification.



6) Now select your Board, Medium, Class, and Subject and click Save/Submit.



7) You will now reach the Course home page. Click on Start Learning to begin CBSE Science Challenge2020



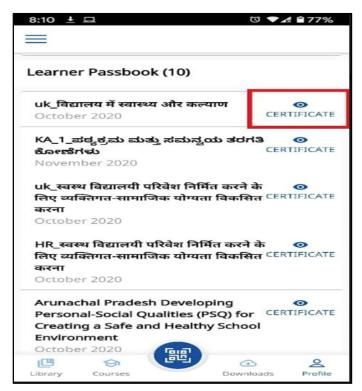
#### Annexure - 4

### Instructions to access participation certificates for the CBSE Science Challenge 2020

1) Go to the profile Page on DIKSHA homepage (after the course is completed).



2) Scroll down to the Learning Passbook part of the profile, and click on the eye icon, to download the certificate (if done for the first time, Storage permissions might have to be given).



3) Once downloaded, it will automatically open on the users default PDF viewer, or ask to pick an app for it using which one can view the certificate.



4) If the user wants to find this PDF on their device, the user will have to use the file explorer app on their mobile device and find it in downloads.